

Enable Mobile Goals

SAP SE Copyrights and Trademarks

© 2018 SAP SE. All rights reserved.

No part of this publication may be reproduced or transmitted in any form or for any purpose without the express permission of SAP SE. The information contained herein may be changed without prior notice.
Some software products marketed by SAP SE and its distributors contain proprietary software components of other software vendors.



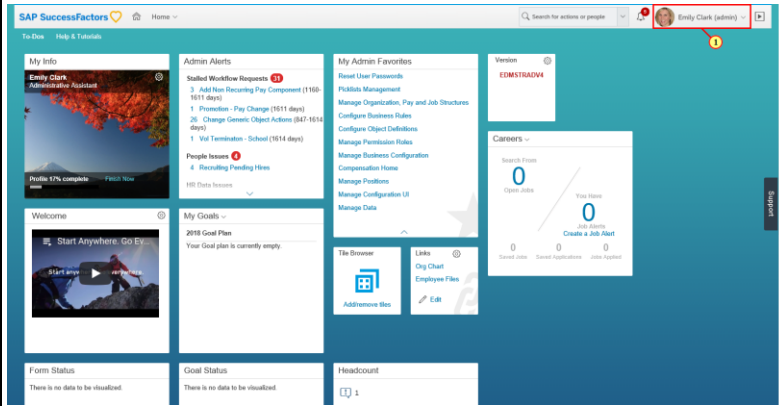
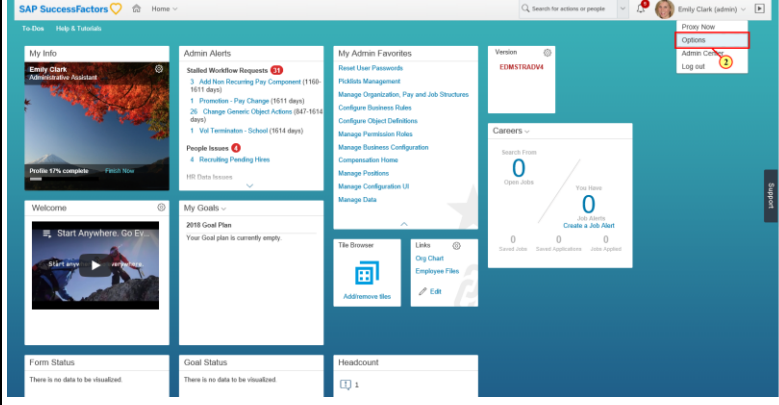
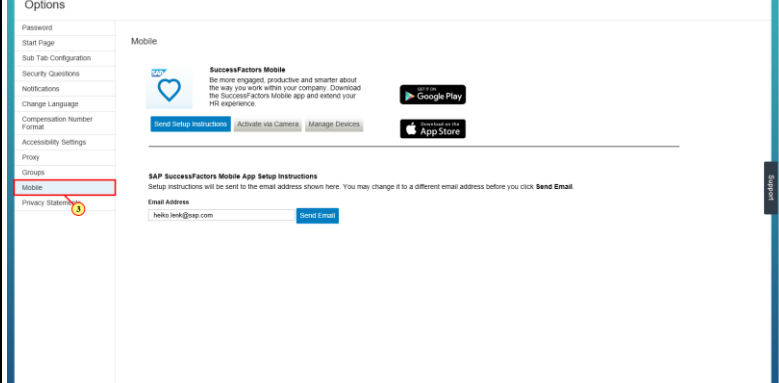
- Microsoft, Windows, Excel, Outlook, and PowerPoint are registered trademarks of Microsoft Corporation.
- IBM, DB2, DB2 Universal Database, System i, System i5, System p, System p5, System x, System z, System z10, System z9, z10, z9, iSeries, pSeries, xSeries, zSeries, eServer, z/VM, z/OS, i5/OS, S/390, OS/390, OS/400, AS/400, S/390 Parallel Enterprise Server, PowerVM, Power Architecture, POWER6+, POWER6, POWER5+, POWER5, POWER, OpenPower, PowerPC, BatchPipes, BladeCenter, System Storage, GPFS, HACMP, RETAIN, DB2 Connect, RACF, Redbooks, OS/2, Parallel Sysplex, MVS/ESA, AIX, Intelligent Miner, WebSphere, Netfinity, Tivoli and Informix are trademarks or registered trademarks of IBM Corporation.
- Linux is the registered trademark of Linus Torvalds in the U.S. and other countries.
- Adobe, the Adobe logo, Acrobat, PostScript, and Reader are either trademarks or registered trademarks of Adobe Systems Incorporated in the United States and/or other countries.
- Oracle is a registered trademark of Oracle Corporation
- UNIX, X/Open, OSF/1, and Motif are registered trademarks of the Open Group.
- Citrix, ICA, Program Neighborhood, MetaFrame, WinFrame, VideoFrame, and MultiWin are trademarks or registered trademarks of Citrix Systems, Inc.
- HTML, XML, XHTML and W3C are trademarks or registered trademarks of W3C®, World Wide Web Consortium, Massachusetts Institute of Technology.
- Java is a registered trademark of Sun Microsystems, Inc.
- LabNetscape.
- SAP, SAP Fiori, SAP SAPUI5, R/3, SAP Fiori, SAP NW Gateway, SAP NetWeaver, Duet, PartnerEdge, ByDesign, SAP BusinessObjects Explorer, StreamWork, and other SAP products and services mentioned herein as well as their respective logos are trademarks or registered trademarks of SAP SE in Germany and other countries.
- Business Objects and the Business Objects logo, BusinessObjects, Crystal Reports, Crystal Decisions, Web Intelligence, Xcelsius, and other Business Objects products and services mentioned herein as well as their respective logos are trademarks or registered trademarks of Business Objects Software Ltd. Business Objects is an SAP company.
- Sybase and Adaptive Server, iAnywhere, Sybase 365, SQL Anywhere, and other Sybase products and services mentioned herein as well as their respective logos are trademarks or registered trademarks of Sybase, Inc. Sybase is an SAP company.

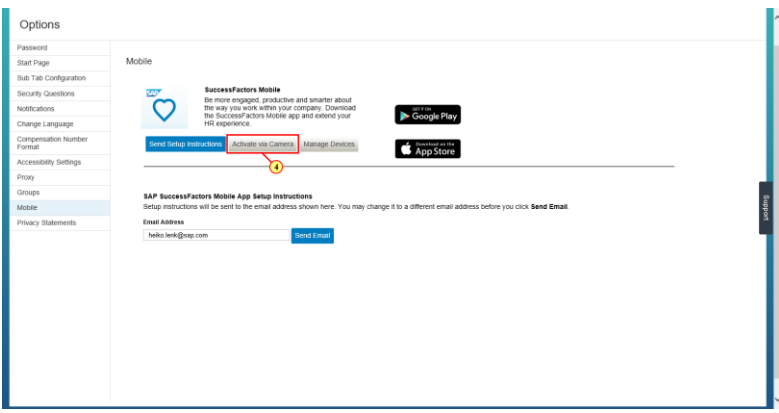
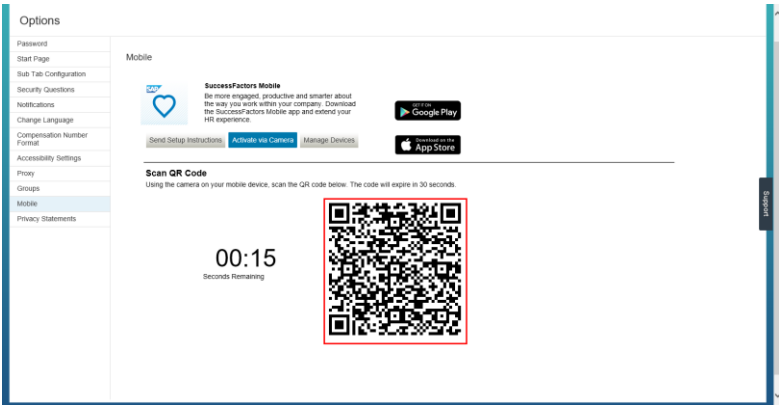
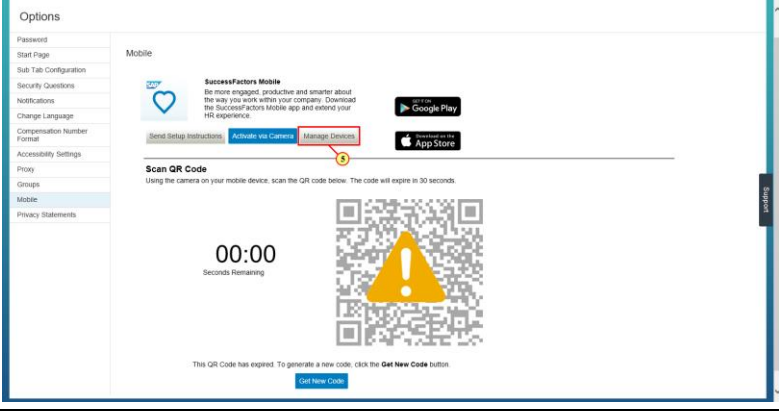
All other product and service names mentioned are the trademarks of their respective companies. Data contained in this document serves informational purposes only. National product specifications may vary.

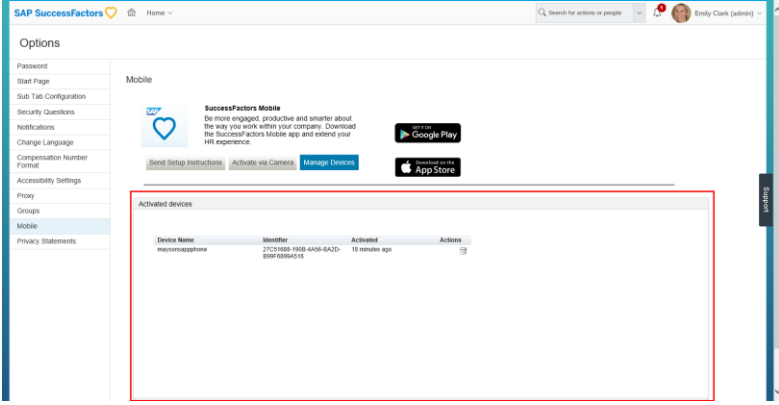
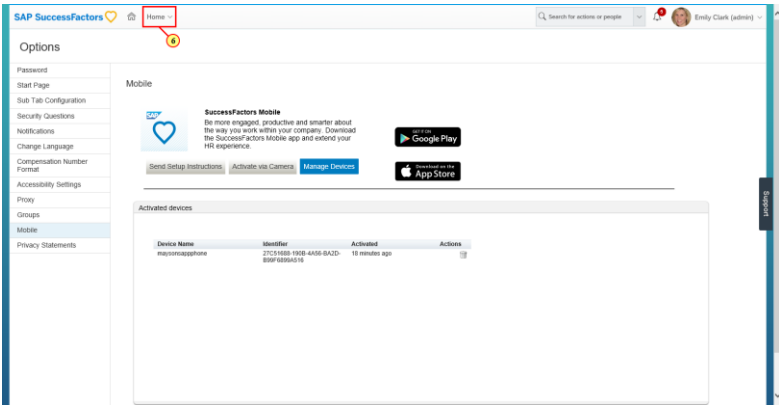
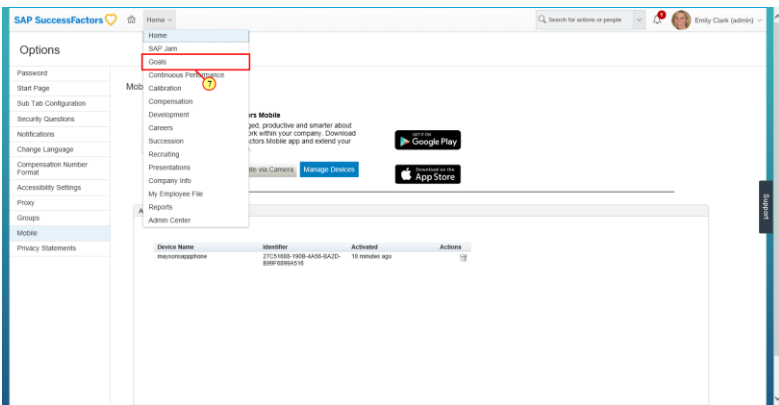
These materials are subject to change without notice. These materials are provided by SAP SE and its affiliated companies ("SAP Group") for informational purposes only, without representation or warranty of any kind, and SAP Group shall not be liable for errors or omissions with respect to the materials. The only warranties for SAP Group products and services are those that are set forth in the express warranty statements accompanying such products and services, if any. Nothing herein should be construed as constituting an additional warranty.

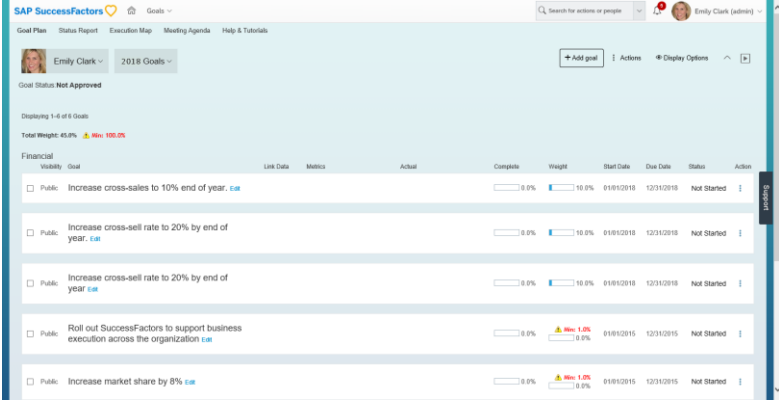


Enable Mobile Goals

Explanation	Screenshot
<p></p> <p>In this simulation, you will enable mobile goals in the SAP SuccessFactors app.</p> <p>(1) Click</p> 	
<p>(2) Click</p> <p>Options</p>	
<p>(3) Click</p> <p>Mobile</p>	

Explanation	Screenshot
<div>(4) Click</div> <div>Activate via Camera</div>	
<div>i</div> <div>Scan the QR code using the camera of the mobile device you are trying to activate.</div>	
<div>(5) Click</div> <div>Manage Devices</div>	

Explanation	Screenshot
<div><div><div></div></div><p>You should now see the newly added and activated mobile device with the SAP SuccessFactors mobile application.</p></div>	 <p>The screenshot shows the SAP SuccessFactors Mobile management interface. On the left is a navigation menu with options like Password, Start Page, Sub Tab Configuration, Security Questions, Notifications, Change Language, Compensation Number Format, Accessibility Settings, Privacy, Groups, Mobile, and Privacy Statements. The main content area is titled 'Mobile' and includes a 'SuccessFactors Mobile' section with download links for Google Play and the App Store. Below this is a table titled 'Activated devices' which contains one entry: a device named 'mayonnaphone' with identifier '21C3168B-193B-4A58-8A2D-89F05994C118', activated 18 minutes ago. A red rectangle highlights this table.</p>
<div><p>(6) Click</p><div>Home ▾</div></div>	 <p>This screenshot is similar to the previous one, but the 'Home' dropdown menu in the top navigation bar is open, showing a list of options. A red circle highlights the 'Home' dropdown, and a yellow circle highlights the 'Goals' option within the dropdown menu.</p>
<div><p>(7) Click</p><div>Goals</div></div>	 <p>This screenshot shows the 'Goals' option selected in the dropdown menu. The dropdown menu is still open, and the 'Goals' option is highlighted with a red rectangle. The main content area now displays the 'Goals' configuration page, which includes sections for 'Goals', 'Continuous Performance', and 'SuccessFactors Mobile'.</p>

Explanation	Screenshot
<div><div></div><div>Depending on the configuration of the active goal plans on the system, a user can now see some details of the goals from the SAP SuccessFactors mobile application.</div></div> <div><div></div><div>You have successfully enabled mobile goals in the SAP SuccessFactors app.</div></div>	 <p>The screenshot displays the SAP SuccessFactors mobile application interface. At the top, there is a navigation bar with the 'SAP SuccessFactors' logo and a 'Goals' tab. Below the navigation bar, the user's profile 'Emily Clark' is visible. The main content area shows a list of goals under the heading '2018 Goals'. The goals are listed in a table with columns for 'Goal', 'Link Data', 'Metrics', 'Actual', 'Complete', 'Weight', 'Start Date', 'Due Date', 'Status', and 'Action'. The goals listed are:</p> <ul style="list-style-type: none">Public: Increase cross-sales to 10% end of year. (Status: Not Started)Public: Increase cross-sell rate to 20% by end of year. (Status: Not Started)Public: Increase cross-sell rate to 20% by end of year. (Status: Not Started)Public: Roll out SuccessFactors to support business execution across the organization. (Status: Not Started)Public: Increase market share by 8%. (Status: Not Started)